

## **BENCH INSTRUCTIONS**

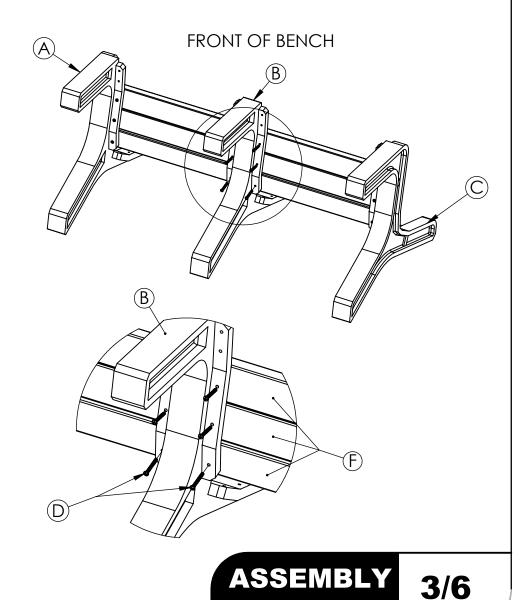
#### STEP 1 Seat Assembly

- Lay Left Bench End (A) and Right Bench End (C) on its back with the front legs pointing up
- Lay a Plastic Seat Board (F) over the bench ends (A & C) closest to the rear leg on the seat
- Align the marks in the Plastic Seat Board (F) with the predrilled holes in the Bench Ends (A & C)
- Secure the Plastic Seat Board (F) with the #12 x 2 screws (D)
- Repeat for 2 more Plastic Seat Boards (F) starting at the rear and working toward the front

FRONT OF BENCH А F

### STEP 2 Seat Assembly

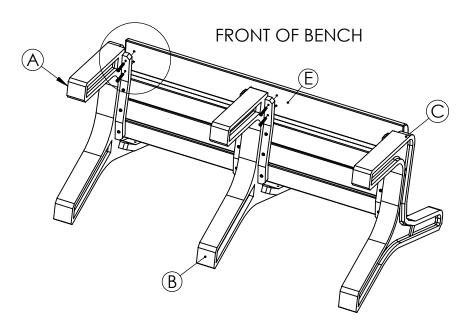
- With the bench still on its back, lay the Center Bench End (B) onto Plastic Seat Boards (F)
- Align the marks in the Plastic Seat Board (F) with the predrilled holes in the Center Bench End (B)
  Secure the three Plastic Seat Boards (F) with the
  - Secure the three Plastic Seat Boards (F) with the #12 x 2 screws (D) to the Center Bench End (B)

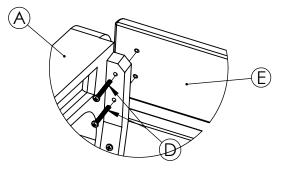


# **BENCH INSTRUCTIONS**

### STEP 3 Seat Assembly

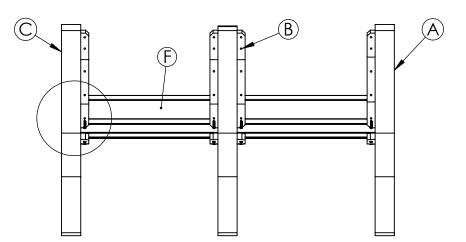
- With the bench still on its back, lay the Front/Top Plastic Seat Board (E) onto the Bench Ends (A,B,C)
- Align the marks in the Plastic Seat Board (E) with the predrilled holes in the Bench Ends (A,B,C)
- Secure the three Plastic Seat Boards (F) with the #12 x 2 screws (D) to the Bench Ends (A,B,C)

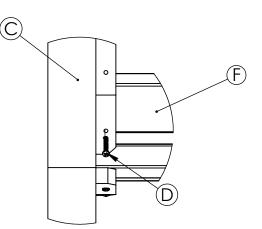




## **STEP 4** Back Assembly

- Turn bench upright
- Lay a Plastic Seat Board (F) over the bench ends (A,B,C) closest to the seat
- Align the marks in the Plastic Seat Board (F) with the predrilled holes in the Bench Ends (A,B,C)
- Secure the Plastic Seat Board (F) with the #12 x 2 screws (D)
- Repeat for 2 moré Plastic Seat Boards (F) starting at the seat and working toward the top



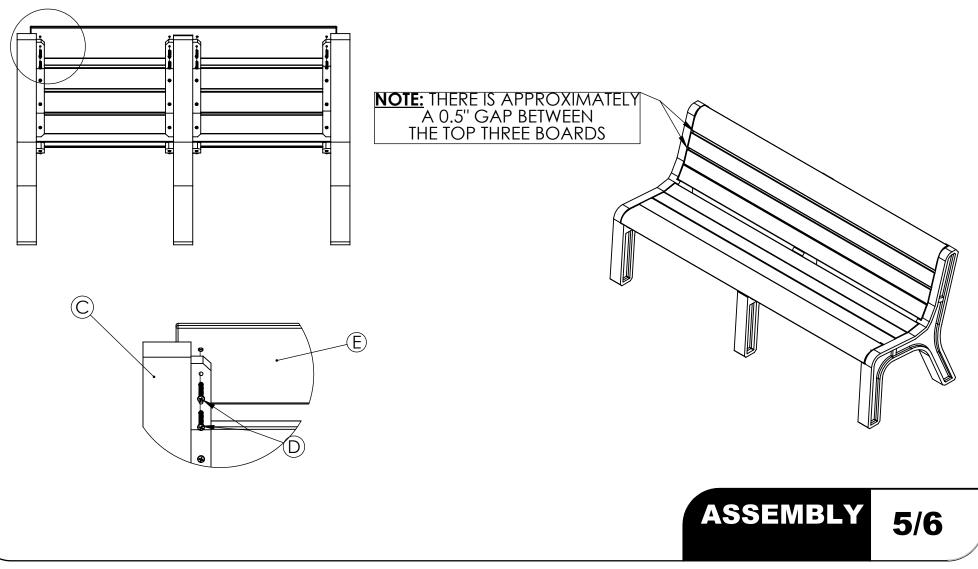


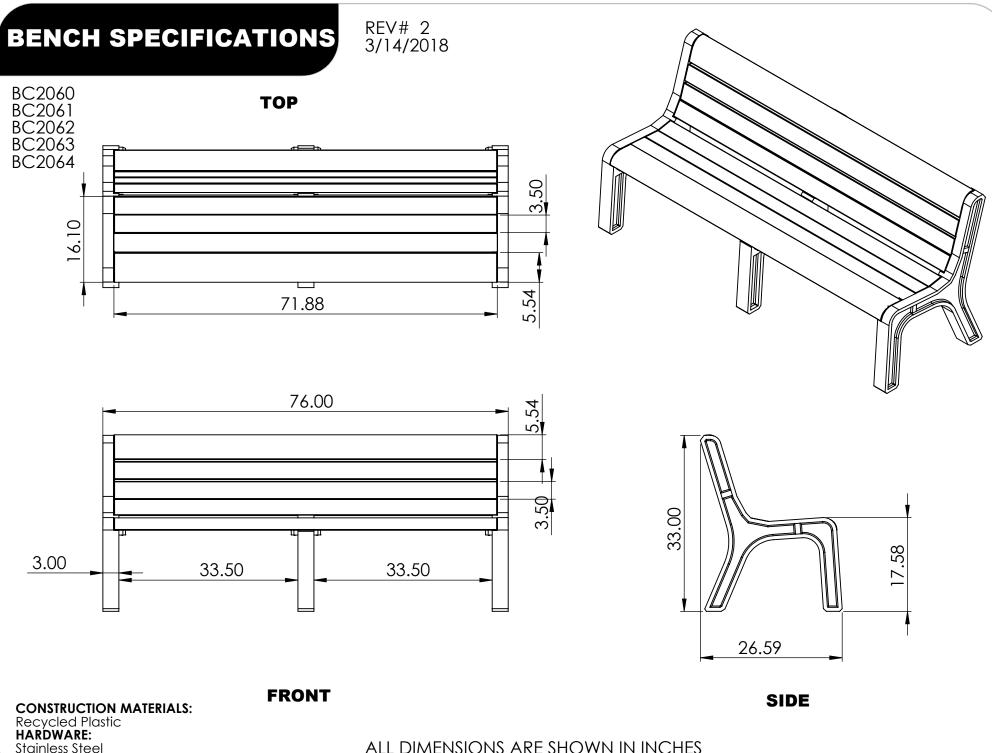
ASSEMBLY 4/6

## **BENCH INSTRUCTIONS**

#### **STEP 5** Back Assembly

- ٠
- Lay a Front/Top Plastic Seat Board (E) over the bench ends (A,B,C) at the top of the bench Align the marks in the Front/Top Plastic Seat Board (F) with the predrilled holes in the Bench Ends (A,B,C) Secure the Front/Top Plastic Seat Board (F) with the #12 x 2 screws (D) ٠
- ٠





ALL DIMENSIONS ARE SHOWN IN INCHES