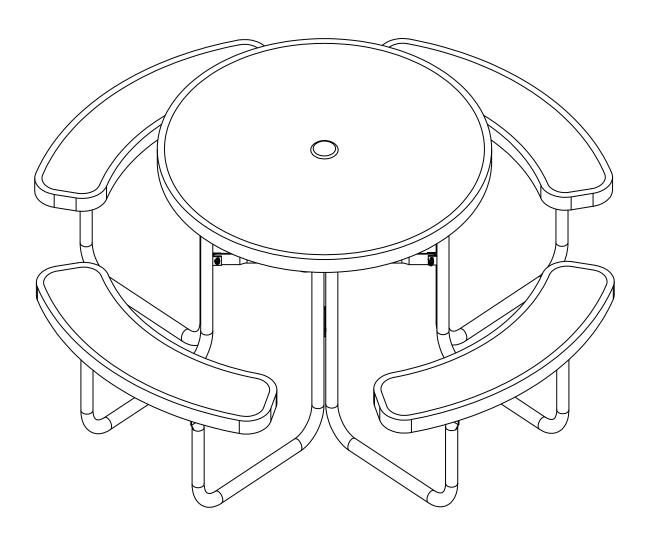
## **INSTRUCTIONS**

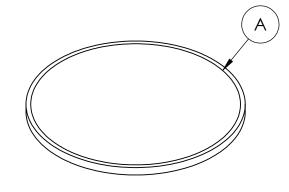
Round Picnic Table



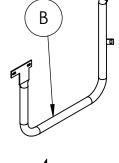
### INSTRUCTIONS

Round Picnic Tables

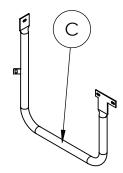
#### **COMPONENTS**



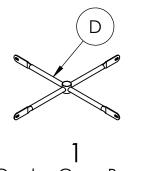




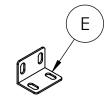
Left Legs



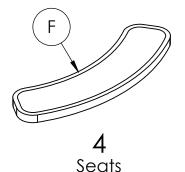
Right Legs



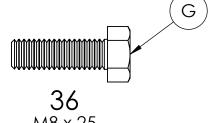
Center Cross Brace



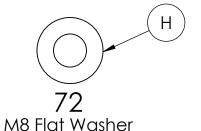
Corner Brackets

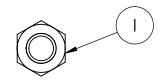


**HARDWARE** 



M8 x 25 HEX HEAD BOLTS





36 M8 Hex Nut

#### **REQUIRED TOOLS** (NOT INCLUDED)

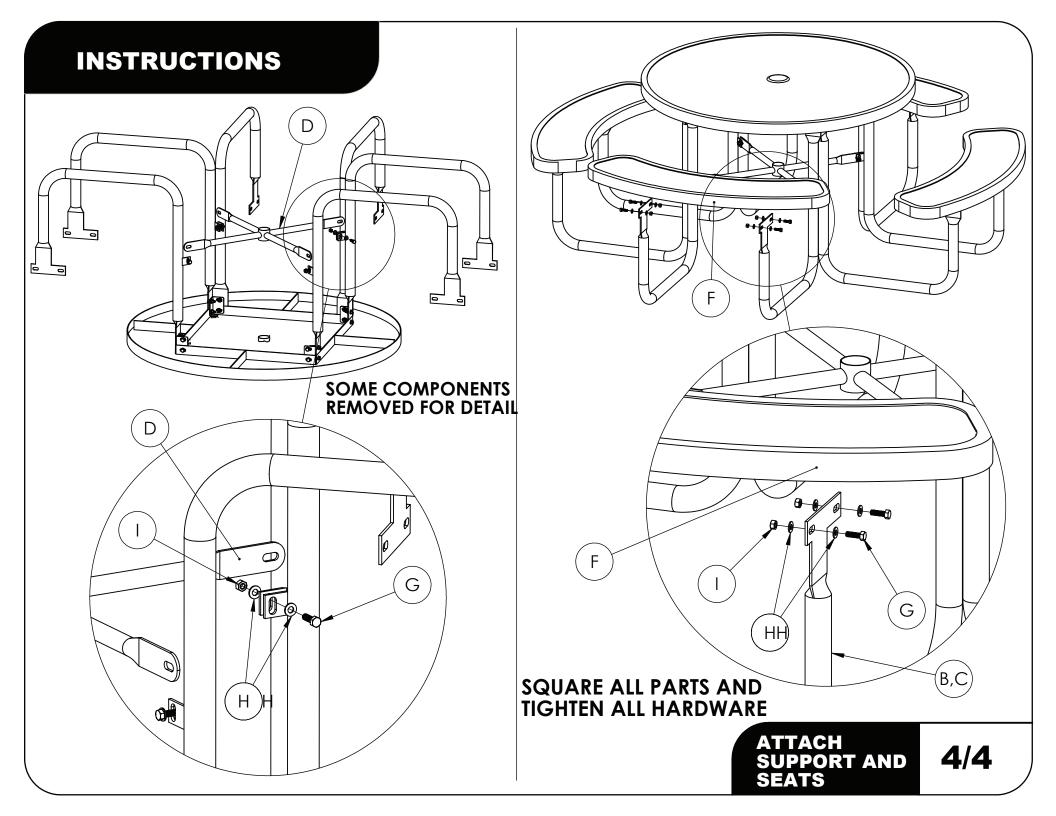
1 -13 MM WRENCH 1 - 13 MM SOCKET

NOTE: IT IS IMPORTANT TO KEEP ALL BOLTS FINGER TIGHT **DURING ASSEMBLY UNTIL ENTIRE TABLE IS ASSEMBLED** 

> **HARDWARE & TOOLS REQUIRED FOR ASSEMBLY**

2/4

# **INSTRUCTIONS** Е 0 Е Е 0-Н ATTACH TABLE LEGS 3/4



## **SPECIFICATIONS**

